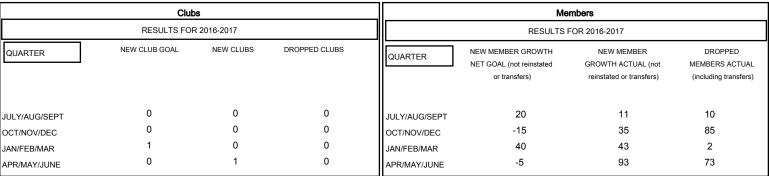


## MONTHLY MEMBERSHIP PROGRESS REPORT

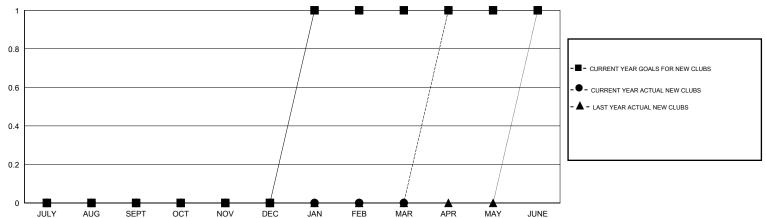
District 310 C

Results as of: 6/30/2017

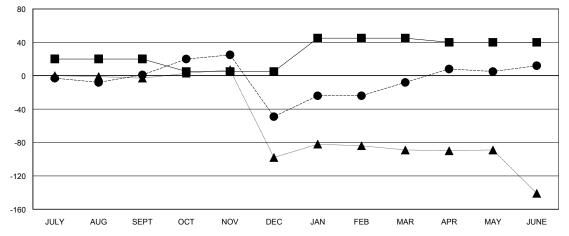




## GOALS AND ACTUAL NEW CLUBS CUMULATIVE



## GOALS AND ACTUAL MEMBERS CUMULATIVE



MEMBERSHIP DATA

٦٢

- ■ - NEW MEMBER GROWTH NET GOAL	
- ● - NEW MEMBER GROWTH ACTUAL	
- ▲ - LAST YEAR MEMBERSHIP ACTUAL	

DROPPED CLUBS: 0	
DROPPED MEMBERS	
DECEASED	4
CLUB CANCELLED	0
OTHER	166
TOTAL	170

28 CLUBS OF 44 ADDED 1 OR MORE	GENDER DISTRIBUTION		
NEW MEMBERS	MALE FEMALE	869 (63.29%) 504 (36.71%)	
CLICK HERE FOR CUMULATIVE	TOTAL FAMILY UNIT	MEMBERS	8

DUES

FAMILY MEMBERS PAYING HALF